

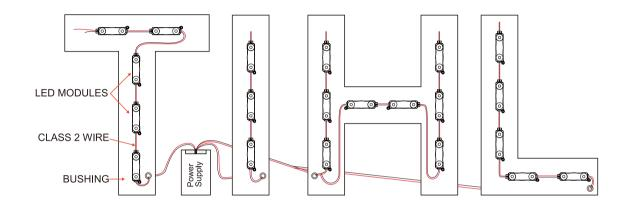
CHANNEL LETTER LIGHTING INSTALLATION GUIDE Little Giant

INSTALLATION GUIDE

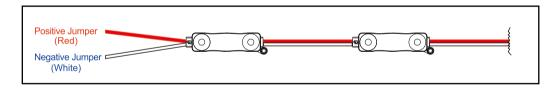
CHANNEL LETTER LED LIGHTING

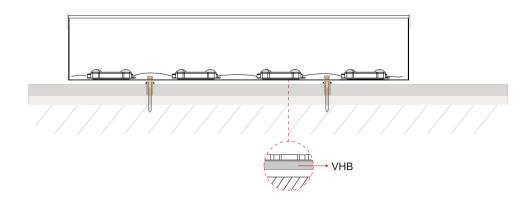
INSTALLATION INSTRUCTIONS

Install length of product in letters by fastening mounting clips with VHB tape(supplied) of mechanically through holes in the clip, or both. Add silicone for additional security if desired (see Figure 2)



Wiring and installation diagram









CHANNEL LETTER LED LIGHTING

POWER SUPPLY LOADS

LED Module	PCS / FT (60W)
Little Giant	83/41

WIRING DIAGRAM

Output (+12V)

